
Dividing by 4 and 8

Lesson 11


In Focus



How do we put these apples into 4 and 8 equal groups?

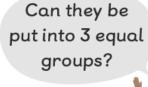
Let's Learn

Put 24 apples into 4 equal groups.



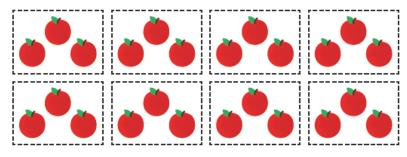
$$24 \div 4 = 6$$

Each group has 6 apples.






2 Put 24 apples into 8 equal groups.



$$24 \div 8 = 3$$

Each group has 3 apples.



Guided Practice


Write the missing numbers.

1



Think about what you did in the guided practice. How can this help you with this question?

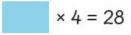
2



40 ÷ 2 =



3



Use the answer from the first part of the question to help you with the second part.

Worksheet 11

Dividing by 4 and 8

1 Write the missing numbers.

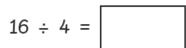
(a)

















(b)



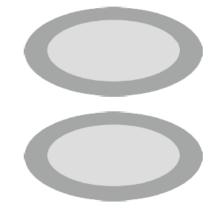
(c)



2 Divide 20 doughnuts into 4 equal groups.

Draw these doughnuts on each plate and fill in the blanks.





Draw 7 dots on each ladybird and fill in the blanks.

















TITLE: How does knowing how to divide by 4 help you divide by eight?

Complete the following:

$$8 \div 4 =$$
 $8 \div 8 =$ $16 \div 4 =$ $16 \div 8 =$ $32 \div 4 =$ $32 \div 8 =$

What do you <u>notice</u>. Using pictures and symbols describe what you notice, are there any patterns? How does dividing by 4 help you divide by 8?

Name:

____ Class: ___ Date:_

Worksheet 11

Dividing by 4 and 8

1 Write the missing numbers.

(a)





(b)

0000000 0000000 0000000 0000000




(c)



2 Divide 20 doughnuts into 4 equal groups.

Draw these doughnuts on each plate and fill in the blanks.



3 Draw 7 dots on each ladybird and fill in the blanks.













